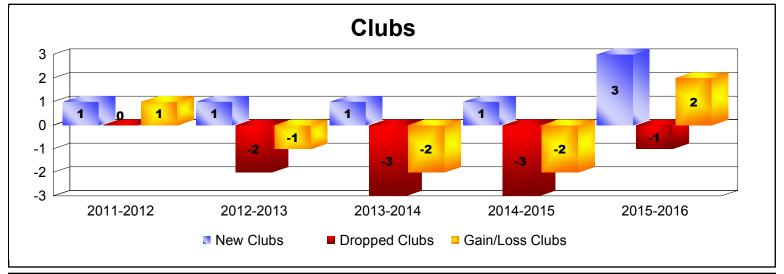
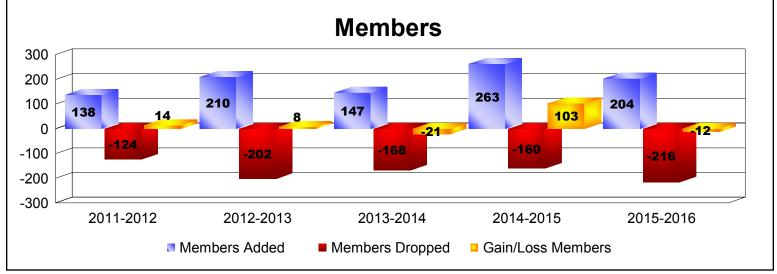
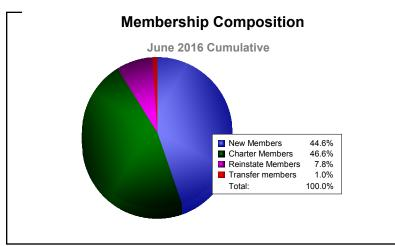
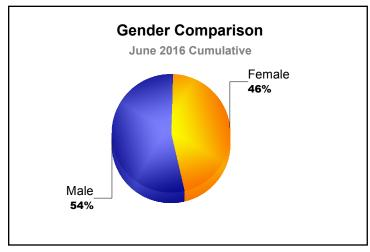
District 310 A1 As of June 2016 Cumulative

Year	New Clubs	Dropped Clubs	Gain/ Loss Clubs	New Members	Charter Members	Reinstate Members	Transfer Members	Total Member Added	Total Members Dropped	Gain/ Loss Members
2011-2012	1	0	1	87	22	28	1	138	-124	14
2012-2013	1	-2	-1	119	20	70	1	210	-202	8
2013-2014	1	-3	-2	108	23	14	2	147	-168	-21
2014-2015	1	-3	-2	213	29	17	4	263	-160	103
2015-2016	3	-1	2	91	95	16	2	204	-216	-12
Average	1	-2	0	124	38	29	2	192	-174	18









MBR0065 Page 1 of 1 9/15/2016 10:47:03AM